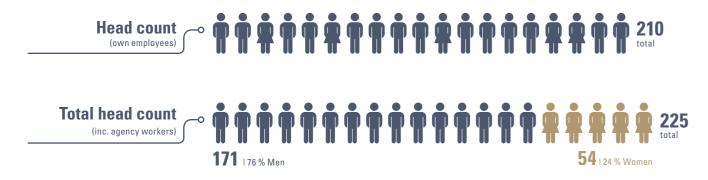
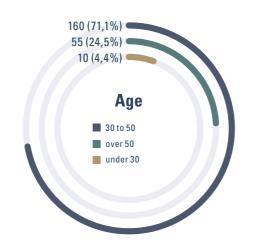
## **Key Figures Employees 2018**





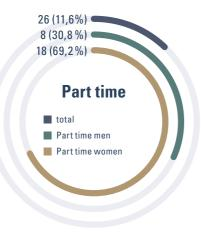


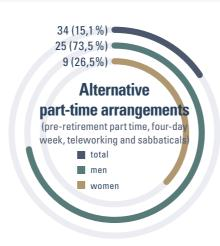




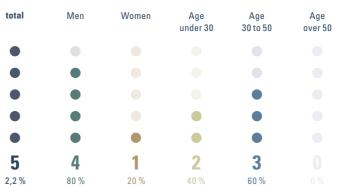








## **New employees**



## Leavers





## Sick leave days

5,3	Sick leave day
	per employee

Sick leave days (inc. long-term sick leave) per employee

Number of employees on long-term sick leave





Maternal/
paternal leave





Occupational benefits that are only available to full-time employees and not to temporary staff or part-timers.



Percentage of salaried employees who receive regular appraisals of their performance and development



Incidences of discrimination and corrective action



Percentage of salaried employees covered by collective bargaining